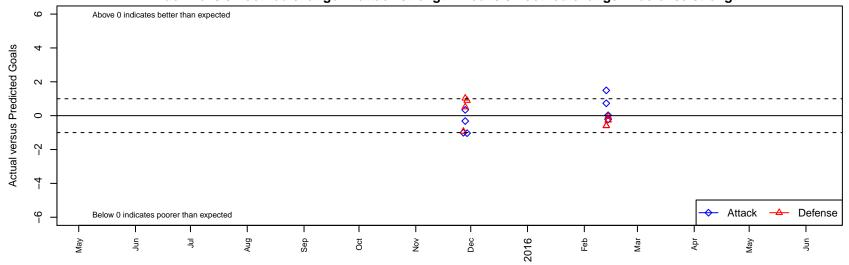
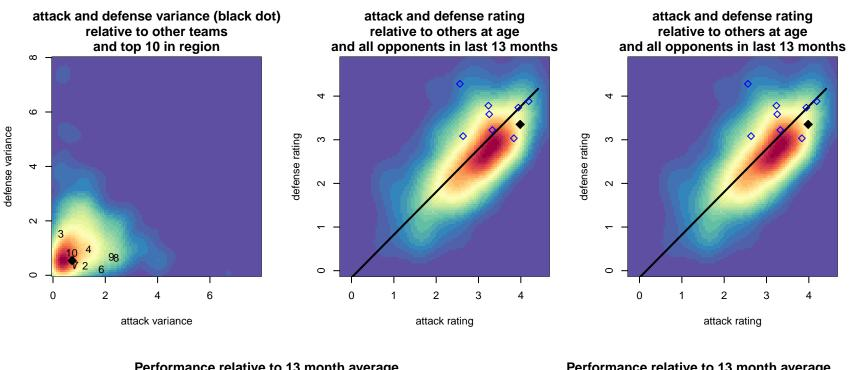
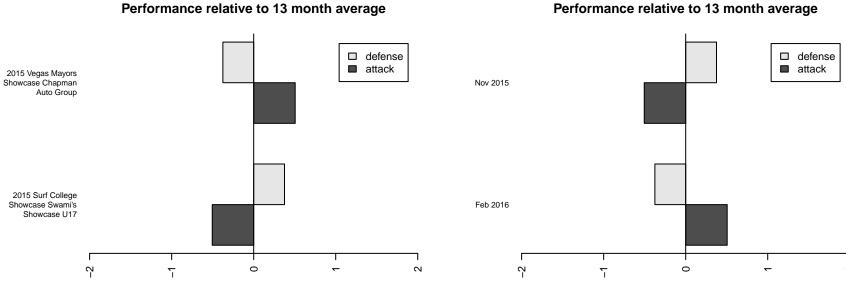
San Juan SC 99 Lightning Blue B98

Folsom, CAN B98 total strength=1858 attack=53.77 defense=28.56 alt names used: SAN JUAN SC LIGHTNING 99 BLUE (CAN) SAN JUANLIGHTNING BLUE Venues played: 2015 Surf College Showcase Swami's Showcas 2015 Vegas Mayors Showcase Chapman Auto

San Juan SC 99 Lightning Blue B98 Dots are actual minus expected GF (blue circles) and GA (red triangles). Blue line is smoothed change in attack strength. Red is smoothed change in defense strength.

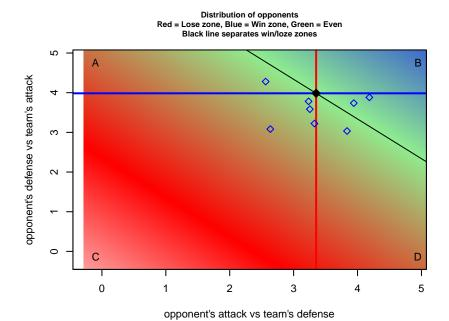






average number of goals per game relative to expected

average number of goals per game relative to expected



olot. A=Neither has attack advantage, B=Opponent has both attack and defense advantage, C=Opponent has both attack and defense disadvantage, D=Both have

date	home		away		venue	pred.home	pred.away
2016-02-14	San Juan SC 99 Lightning Blue B98	1	Tuzos Pachuca B98	2	2015 Vegas Mayors Showcase Chapman Auto	0.98	1.96
2016-02-14	Alliance FC 99 Black B98	1	San Juan SC 99 Lightning Blue B98	1	2015 Vegas Mayors Showcase Chapman Auto	0.73	1.22
2016-02-13	Montgomery United Cobras B98	2	San Juan SC 99 Lightning Blue B98	4	2015 Vegas Mayors Showcase Chapman Auto	1.40	2.51
2016-02-13	San Juan SC 99 Lightning Blue B98	3	AYSES 99 Gold B98	1	2015 Vegas Mayors Showcase Chapman Auto	2.27	0.41
2015–11–29	San Juan SC 99 Lightning Blue B98	0	Eastside FC Red B98	1	2015 Surf College Showcase Swami's Showc	1.03	1.89
2015–11–28	San Juan SC 99 Lightning Blue B98	1	Cedar River SA Premier B98	0	2015 Surf College Showcase Swami's Showc	1.32	1.03
2015–11–28	Olympia FC B98	0	San Juan SC 99 Lightning Blue B98	1	2015 Surf College Showcase Swami's Showc	0.51	0.66
2015–11–27	PSPL Academy 1999B	2	San Juan SC 99 Lightning Blue B98	1	2015 Surf College Showcase Swami's Showc	1.07	2.01